
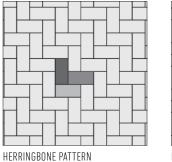


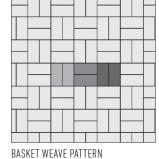
HERITAGE COLLECTION

📥 LAYING PATTERNS



RUNNING BOND PATTERN





HOLLAND STONE

CLASSIC SHAPE, SMOOTH SURFACE FOR A TRADITIONAL LOOK

🗞 PALLET LAYOUT

60mm | 80mm

-
Ĭ
=
=

80mm

✓ FEATURES & BENEFITS

• Classic traditional shape

- Optimal shape for maximum interlock and pattern versatility
- Ideal for accent features and border courses
- Can be utilized to construct an ADA-compliant pavement



HOLLAND STONE | 60MM



4 x 8 x 2¾" 101 x 203 x 73 mm

HOLLAND STONE | 80MM



BELGARD COMMERCIAL For more info, visit BelgardCommercial.com Check with your local Belgard Representative for product availability and color options.

 \mathbf{O}

For the most current product offering and technical references go to www.BelgardCommercial.com

CANADA WEST

British Columbia Alberta Manitoba Saskatchewan

©2025 Oldcastle® APG, A CRH Company. All Rights Reserved. BEL 25-001 HOLLAND STONE