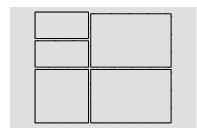


ORIGINS^{*}

EMULATES THE LOOK AND TEXTURE OF NATURAL STONE WITH THE CONVENIENCE OF MODULAR SIZING




🗞 PALLET LAYOUT





⊙ FEATURES & BENEFITS

- True installed dimensions for optimal layout
- Clean lines and a modern architectural appearance
- Can be utilized to construct an ADA-compliant pavement
- 3 mm micro-chamfer width to minimize vibration and enhance wheelchair comfort
- Reduced cuts, installation time and waste
- · Increased options for creative patterns
- Sizes compatible with other Origins stone-textured line, Dimensions sizes and Geometric Shapes

LAYING PATTERNS







L-SHAPE PATTERN

Check with your local Belgard Representative for product availability and color options.



SHAPES & SIZES





9 x 18 x 23/8



18 x 18 x 23/8



18 x 27 x 23/8













